A Commercially Available Dual-Buffered IVF Handling Medium Containing **HEPES and MOPS Maintains Stable pH and Supports Human Sperm** Survival, Normal Fertilization Following ICSI and Embryo Development



University of Michigan

Center for Reproductive Medicine

Jason E. Swain¹, Marlane Angle², Nadir Ciray³, Juergen Liebermann⁴, Thomas Pool⁵

¹Center for Reproductive Medicine, University of Michigan, Ann Arbor, MI 48108 ²University of Arkansas Medical School Fertility Center, Little Rock, AR 72210 ³Bahceci IVF Center, Istanbul, Turkey ⁴Fertility Center of Illinois, Chicago, II 60610 ⁵Fertility Center of San Antonio, San Antonio, TX 78229



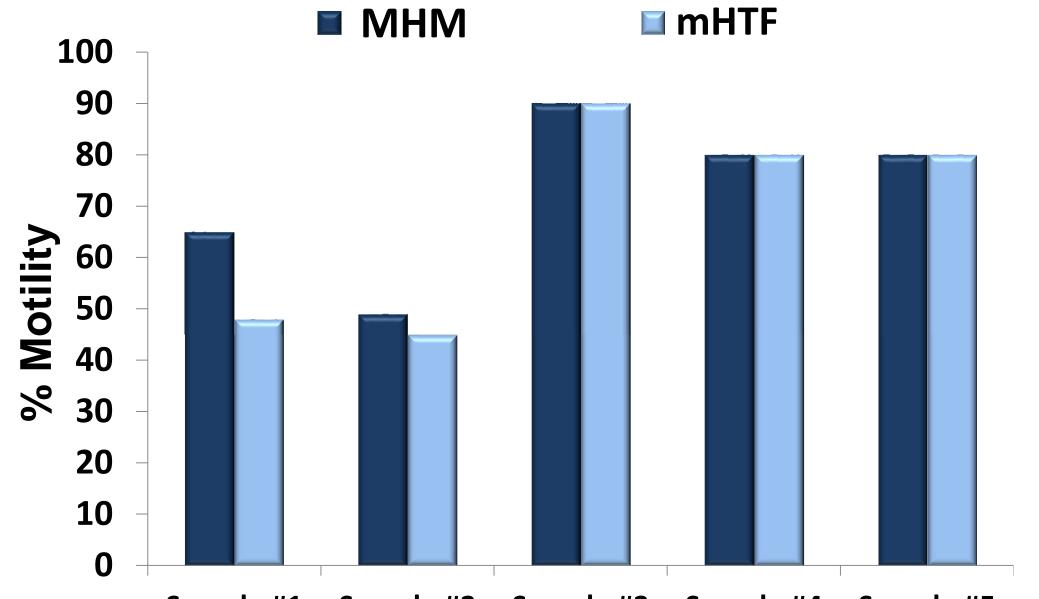
INTRODUCTION

Maintenance of a stable media pH is important to environmental reduce stress in the culture environment and optimize assisted reproductive Perturbations in pH can disrupt critical outcomes.

MATERIALS & METHODS

pH Stability

-New bottles of HEPES-only buffered media, or a combination HEPES:MOPS media (MHM[™], Irvine Scientific) were opened and pH tested weekly over 1



Σ

intracellular biochemical processes essential for gamete and embryo functioning. For example, oscillations in media pH can alter embryo gene expression, and changes in pH can impact sperm motility and embryo development.

Shifts in media pH are of increased concern for procedures performed outside the laboratory incubator, like cell observation, ICSI, embryo transfer or cryopreservation. Therefore, stabilization of culture media pH during these manipulations helps prevent damaging pH deviations and may improve gamete/embryo quality and ultimately ART success rates.

Zwitterionic buffers, known as Good's Buffers, offer a means by which to increase buffering capacity of culture media and stabilize pH. Current IVF handling media utilize mono-buffered systems, incorporating either the buffer HEPES or MOPS. However, use of a single buffer limits the ability to adjust optimal buffering capacity. For example, the pKa, or optimal buffering of MOPS at 20°C is ~7.20, which may be sufficient for labs that do not warm their culture media or working surfaces, while HEPES has a pKa of ~7.55, which may be too high. However, at 37°C HEPES has a pKa of ~7.31, while MOPS is 6.95. Furthermore, potential toxicity concerns exist with elevated concentrations of buffers used in mono-Therefore, traditional handling buffered media. media utilizing a single buffer may not be ideal. Use of a dual buffered media containing MOPS and HEPES may permit benefits of both buffers and maintain a more appropriate buffering capacity over a range of temperatures, while permitting use of lower buffer concentration.

month to compare pH stability. Aliquots of each media were warmed to 37°C and pH measured using a standard bench top pH meter.

24h Human Sperm Motility

-Human sperm were isolated via density gradient centrifugation and resulting samples were split and resuspended, 15-30.10⁶/ml with either HEPES-only buffered media or dual-buffered MHM[™]. Samples were stored at room temperature and sperm motility was examined 24h later. A total of 5 sperm samples were analyzed

<u>96h Mouse Embryo Development</u>

-Frozen 1-cell mouse embryos were thawed and cultured in either a HEPES-only buffered media or the dual-buffered MHM[™] for 2h at 37°C in room atmosphere. Control embryos were placed into HTF. Embryos were then placed into HTF media and cultured in 6% CO₂ for 96h. Data were collected over 2 replicates.

ICSI Fertilization Rates

Sample #1 Sample #2 Sample #3 Sample #4 Sample #5

Figure 2: Sperm motility following 24h of culture in HEPES only buffered medium (mHTF) or a medium with HEPES and MOPS (MHM[™]).

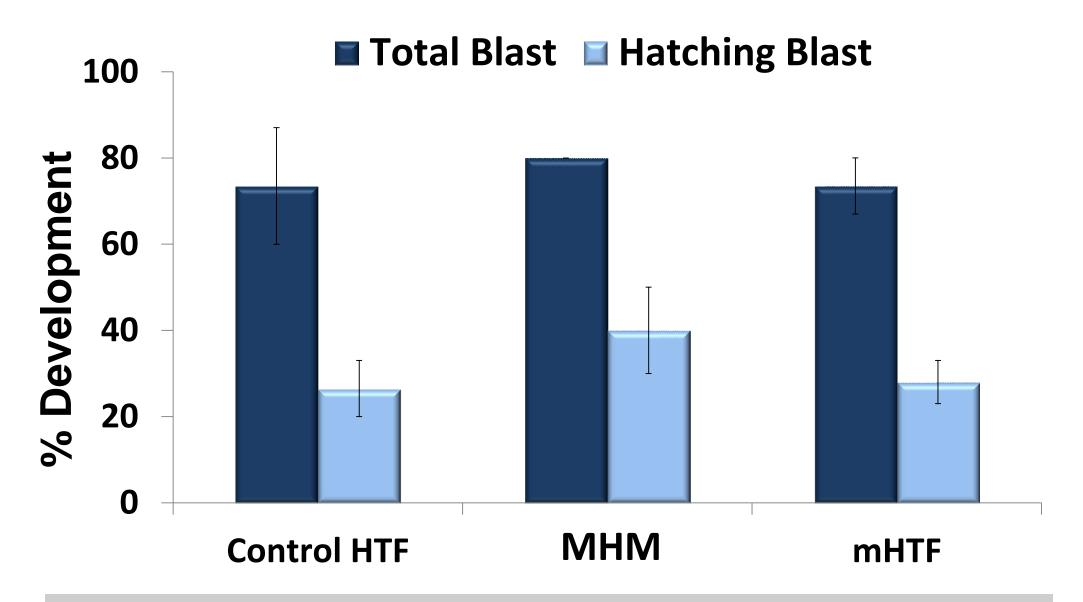
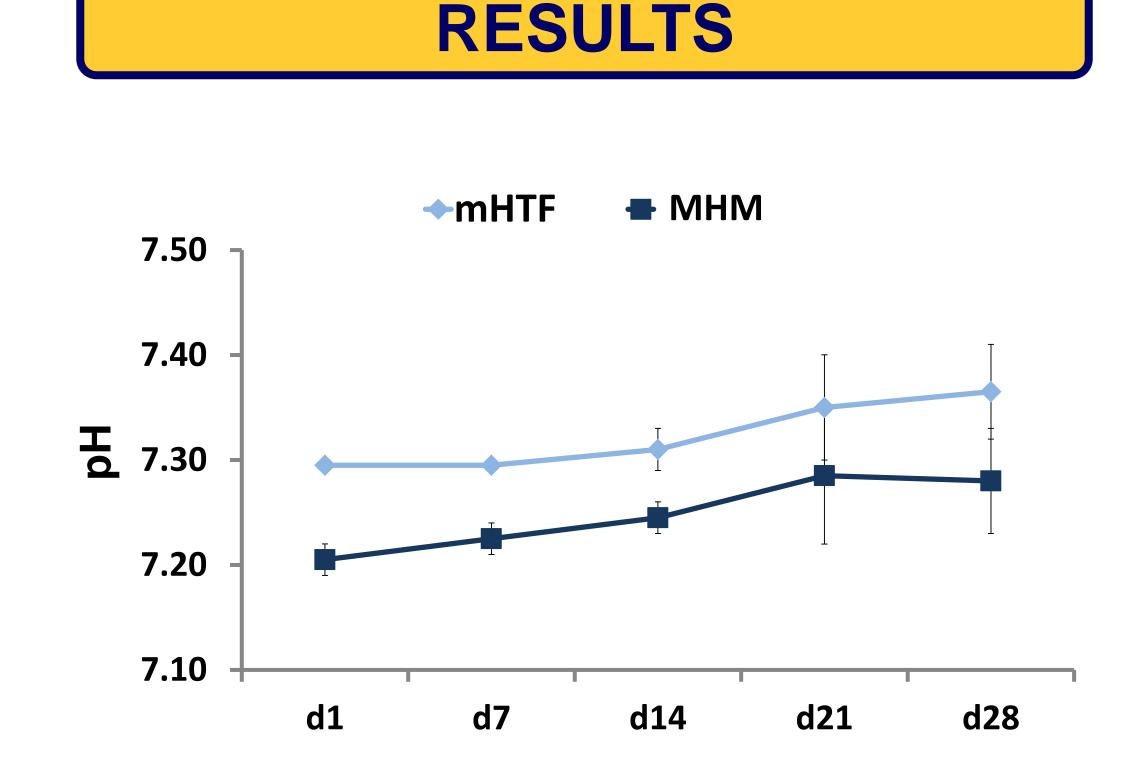


Figure 3: Mouse embryo development following 2h exposure of 1-cell frozen/thawed embryo to various handling media and cultured subsequently for 96h.

OBJECTIVE

commercially efficacy available Examine Of a handling medium utilizing a combination buffering system of HEPES and MOPS in comparison to

-Following retrieval and denuding, human oocytes were split and placed into either a HEPES-only buffered handling medium or into the dual-buffered MHM[™] for sperm injection during ICSI. Presumptive zygotes were then monitored for subsequent fertilization. Data were collected from 47 patients and 594 oocytes.



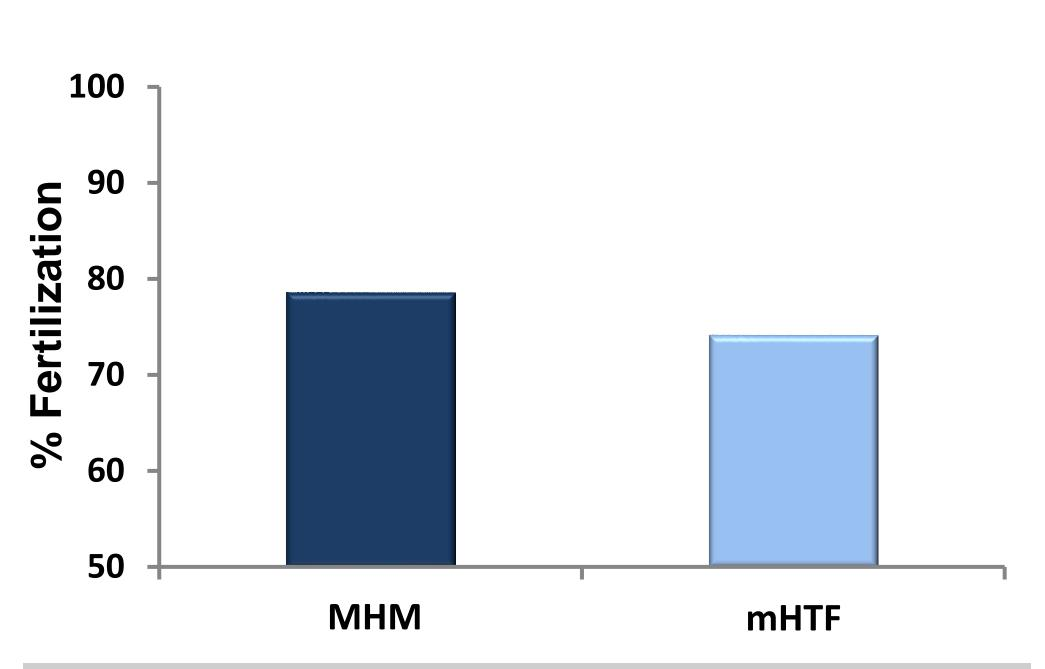
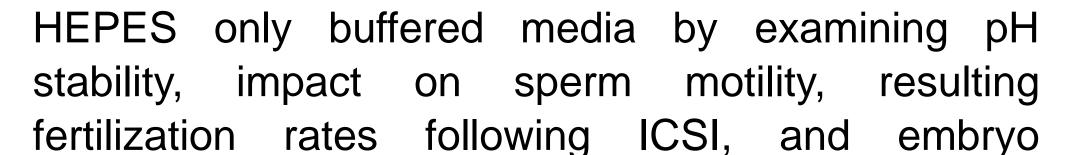


Figure 4: Fertilization of human oocytes following ICSI when held and injected in a HEPES-only buffered medium (mHTF) or a dual buffered media with HEPES and MOPS (MHM[™]).

CONCLUSIONS

A combination buffer media containing HEPES and MOPS maintains stable pH, supports human sperm motility, mouse embryo development and human



development.

Figure 1: Changes in pH of a HEPES-buffered media and a

HEPES:MOPS buffered med (MHM[™]) over 1 month. pH

measurements were taken at weekly intervals.

